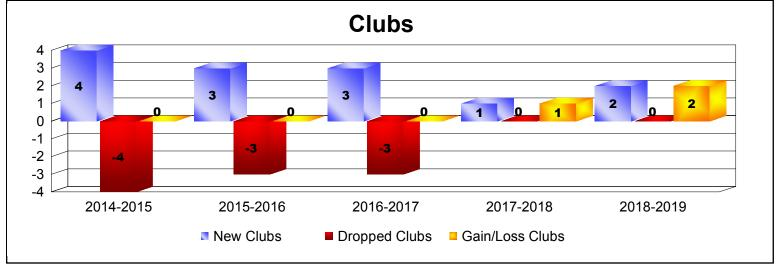
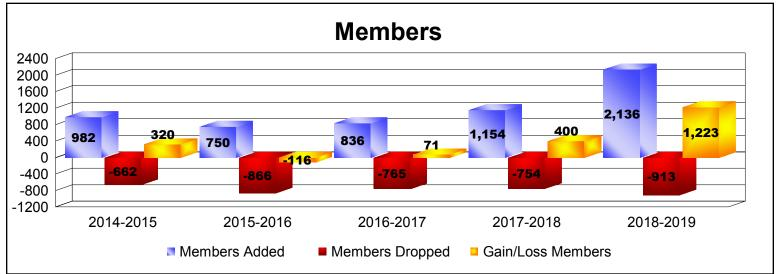
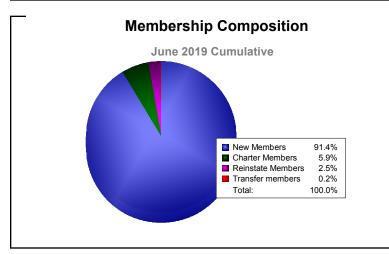
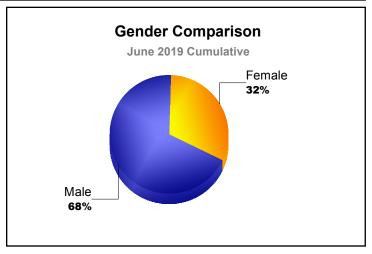
District 356 C
As of June 2019 Cumulative

Year	New Clubs	Dropped Clubs	Gain/ Loss Clubs	New Members	Charter Members	Reinstate Members	Transfer Members	Total Member Added	Total Members Dropped	Gain/ Loss Members
2014-2015	4	-4	0	827	128	23	4	982	-662	320
2015-2016	3	-3	0	585	98	57	10	750	-866	-116
2016-2017	3	-3	0	689	95	52	0	836	-765	71
2017-2018	1	0	1	1010	73	68	3	1154	-754	400
2018-2019	2	0	2	1953	125	54	4	2136	-913	1223
Average	3	-2	1	1013	104	51	4	1172	-792	380









MBR0065 Page 1 of 1 10/3/2019 3:09:48PM